CVC0.M22.0N

CVCO.M22.0N

2

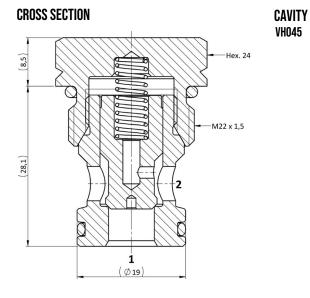
HYDRAULIC SYMBOL

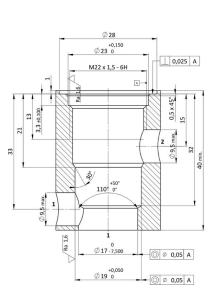
METRIC Cartridge - 420 bar **Direct acting - Poppet type**

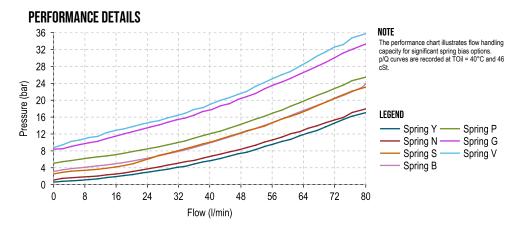


DESCRIPTION

A screw-in, cartridge style, direct acting, poppet type check valve. Main use is as a blocking or load-holding device. The CVC0.M22 allows flow passage from port 1 to 2: the cartridge has a fully guided check which is spring-biased closed until sufficient pressure is applied at port 1 to open to 2. The flow is blocked in the opposite direction (2 to 1).







UNINICAL DATA	
MAXIMUM OPERATING PRESSURE	420 bar
MAXIMUM FLOW	80 l/min
CRACKING PRESSURE	see table below
MAXIMUM INTERNAL LEAKAGE	0,10 cm³ / min @ 10 bar 0,10 cm³ / min @ 420 bar
EXTERNAL COMPONENT TREATMENT	Zn/Fe - standard (96h) Zn/Ni (720h) (Upon customer request)
O-RING TEMPERATURE RANGE	-30° C to 110° C (standard sealing NBR - BUNA - N) -35° C to 140° C (HNBR - Upon customer request) -23° C to 225° C (FKM - Upon customer request)
OIL TEMPERATURE RANGE	-30° C to 110° C
FLUIDS	Mineral - based or synthetics with lubricating properties
VISCOSITIES	7,4 to 420 cSt
FILTRATION	20/18/15 ISO 4406 (maximum filtration admitted)
ORIENTATION	No restrictions
INSTALLATION TORQUE	55-65 Nm 🖌 Hex.24
TECH. SPEC. FOR CHARACTERIZATION	see page 689
OIL TESTING CONDITIONS	ISO VG 46 cSt
SEAL KIT CODE	SK.029 (standard sealing NBR-BUNA-N)
WEIGHT	0,080 kg
	ushydraulics.pl

e-mail:

ORDERING CODE

pl@salushydraulics.pl shop/sklep: www.salushydraulics.pl/sklep/


CVC0.M22.0N







*



VALVE BASIC CODE

SIZE METRIC M22x1,5 with Ø19 nose size

MARKING 0 = Standard factory marking. Customized marking can be done upon request.

BIAS SPRING OPTIONS

Spring model code	Cracking pressure (bar)	
Y	0,5	
Ν	1,0	
S	2,5	
В	3,0	
Р	5,0	
G	8,0	
V	9,0	